Kildare Division JPC Meeting March 4th 2024

Crime & Traffic Statistics Qtr 4 2022 & Qtr 4 2023



Presented by Chief Superintendent Sorcha Fitzpatrick

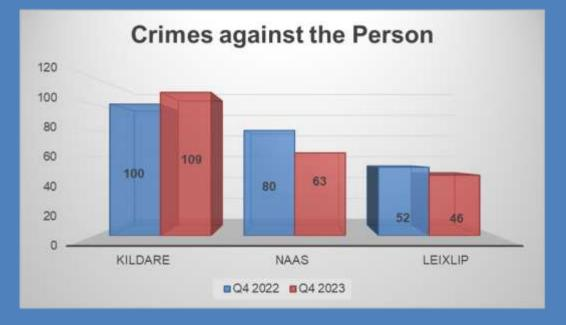
Crime counting rules are applied and incident counts are based on date reported.

Property Crime	Q4 2022	Q4 2023	Change
Aggravated Burglary	3	0	-100%
Burglary	121	99	-18%
Interfering with Mechanism of MPV	23	27	17%
Robbery from the Person	9	9	0%
Theft (Other)	153	219	43%
Theft from M.P.V.	79	99	25%
Theft from Person	4	10	150%
Theft from Shop	276	318	15%
Unauthorised Taking (Pedal Cycle)	15	26	73%
Unauthorised Taking (Vehicle)	51	58	14%
Total Property Crime	734	865	18%
Property Crime by District	Q4 2022	Q4 2023	Change
Kildare	300	372	24%
Naas	187	224	20%
Leixlip	247	269	9%



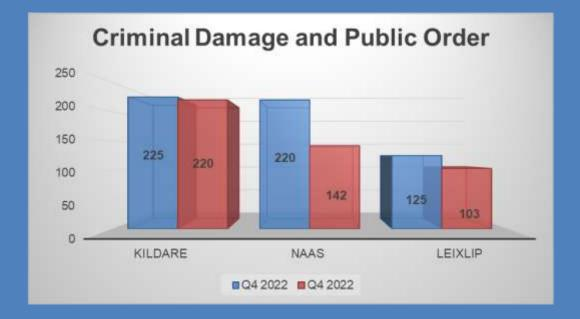
Crimes against the Person	Q4 2022	Q4 2023	Change
Assault / Obstruction / Resist Arrest - Peace			
Officer	3	3	0%
Assault Causing Harm	45	46	2%
Assault Minor	143	140	-2%
Harassment	8	4	-50%
Menacing Phone Calls	10	3	-70%
Murder - Threats to Kill or Cause Serious			
Harm	23	22	23%
Total Crimes against the Person	232	218	-6%

Crimes against the Person by District	Q4 2022	Q4 2023	Change
Kildare	100	109	9%
Naas	80	63	-21%
Leixlip	52	46	-12%



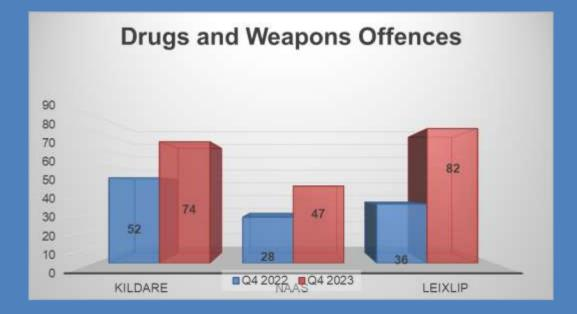
Criminal Damage and Public Order	Q4 2022	Q4 2023	Change
Criminal Damage - (by Fire)	14	22	57%
Criminal Damage (Not by Fire)	179	200	12%
Drunkenness Offences	103	122	18%
Public Order Offences	274	121	-56%
Total Criminal Damage and Public Order	570	465	-18%

Criminal Damage and Public Order by District	Q4 2022	Q4 2023	Change
Kildare	225	220	-2%
Naas	220	142	-35%
Leixlip	125	103	-18%



Drugs and Weapons Offences	Q4 2022	Q4 2023	Change
Cultivation or manufacture of drugs	1	0	-100%
Possession of drugs for sale or supply	42	49	17%
Possession of a firearm	0	2	200%
Possession of offensive weapons	12	12	0%
Simple Possession	61	140	130%
Total Drugs and Weapons offences	116	203	75%

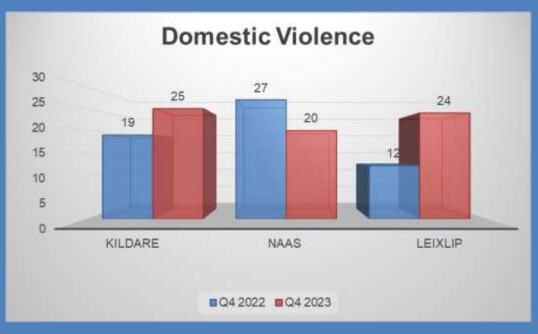
Drugs and Weapons offences by District	Q4 2022	Q4 2023	Change
Kildare	52	74	42%
Naas	28	47	68%
Leixlip	36	82	128%



Traffic	Q4 2022	Q4 2023	Change
Intoxicated Driving a Vehicle	70	108	54%
Intoxicated IN CHARGE of a Vehicle	2	6	200%
Traffic Collision FATAL	0	2	200%
Traffic Collision MATERIAL DAMAGE ONLY	211	582	176%
Traffic Collision NON SERIOUS INJURY	23	51	122%
Traffic Collision SERIOUS INJURY	4	16	300%
Total Traffic	310	765	147%
Traffic Collisions by District	Q4 2022	Q4 2023	Change
Kildare	107	271	153%
Naas	117	321	174%
Leixlip	86	173	101%



Domestic	Q4 2022	Q4 2023	Change
Breach of Barring Order	5	8	60%
Breach of Protection Order	33	43	30%
Breach of Safety Order	19	16	-16%
Breach of Interim Barring Order	0	1	100%
Coercive Control	1	1	0%
Total Domestic	58	69	19%
Domestic Violence by District	Q4 2022	Q4 2023	Change
Kildare	19	25	32%
Naas	27	20	-26%
Leixlip	12	24	100%





Kildare Community Policing Events









