



Presentation to Kildare Joint Policing Committee on 5thMarch 2018 Kildare Garda Division



Chief Superintendent Brian M Sutton





Introductions

Garda Resources

Crime Figures*

Drugs Enforcement

Roads Policing

Victims of Crime



*Crime counting rules are applied and incident counts are based on date reported.





Garda Resources Kildare Division

Rank	28 th Feb 2018	30 th Nov 2017	2016	2015	2014	2013	2012	2011	2010	2009
Garda	304	298	262	260	248	261	267	269	272	272
Sergeant	45	45	49	43	45	46	44	42	44	45
Inspector	5	6	6	5	5	4	4	4	4	3
Superintendent	3	3	3	3	3	3	2	2	4	3
Chief Supt.	1	1	1	1		1	1	1	1	1
Totals	358	353	321	312	301	315	318	318	325	324

Crime Statistics*

Offences Against the Person (YTD)

Offence Type	2017	2018	% Change
Sexual Offences	80	17	-79%
Minor Assaults	60	70	+17%
Assaults Causing Harm	22	20	-9%
Public Order (Disorderly Conduct) Offences	78	65	-17%



*Crime counting rules are applied and incident counts are based on date reported.

All Crime figures are for YTD up to 28th February 2018



Offence Type	2017	2018	% Change
Theft from Shop	97	109	+12%
Thefts from Person	8	8	0%
Other Thefts/ Handling Stolen Property	204	227	+11%
Theft/Taking of Vehicle and related other offences	40	36	-10%

*Crime counting rules are applied and incident counts are based on date reported.

All Crime figures are for YTD up to 28th February 2018



aus!

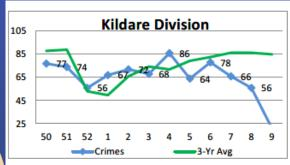
Offence Type	2017	2018	% Change
Robbery* Est. Or Ins.**	8	5	-38%
Robbery* Person	4	2	-50%
Criminal Damage	106	107	+1%

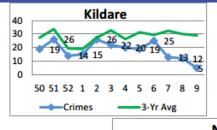
- * Theft with violence
- ** Establishment or Institution

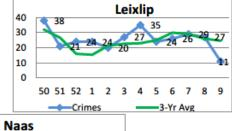
*Crime counting rules are applied and incident counts are based on date reported.

All Crime figures are for YTD up to 28th February 2018

Burglary Offences % Change **Offence Type** 2017 2018 Burglary 194 189 -3% **Aggravated Burglary** 2 2 0%









27 28 26 27 24 20 20 18 19 21 17 17 10 5 5 5 5 5 5 5 5 5 5 5 2 1 2 3 4 5 6 7 8 9 Crimes 3-Yr Avg

Burglary Incidents by Week



Drugs



Offence Type	2017 YTD	2018 YTD	% Change
Possession Of Drugs	68º	68*	0%
Possession Of Drugs for Sale/Supply	24 ²²	19**	-21%
Cultivation or Manufacture of Drugs	0	0	0%
Searches under Drugs Act 1977	313 (1,712 in full year)	231	-26%

Value of drugs found in 2017 (YTD):

^⁰ for Personal Use: €3,245

22 for Sale or Supply €3,571,125 (€4,633,742 full year)

Value of drugs found in 2018 (YTD):

* for Personal Use: €3,467

** for Sale or Supply **€215,099**

Road Traffic Offences

Offence Type	2017	2018	% Change
Driving / In Charge of a Vehicle While Over Legal Alcohol Limit	67	77	+15%
Driving / In Charge of a Vehicle Under the Influence of Drugs	1	4	+300%
Dangerous / Careless Driving and Motorway Offences	62	21	-66%



Road Traffic Enforcement

Offence Type	2017	2018	% Change
Mobile Phones	165	96	-42%
Seatbelts	19	10	-47%
Speed – Intercept	233	88	-62%
Speed - Non Intercept	938	816	-13%
Drink Drive Fixed Penalty	6	3	-50%
MIT Checkpoints	391	330	-16%







Vehicles Seizures

182 vehicles seized YTD.

Dangerous Defective Vehicles
No Tax
No Insurance

105 people who have had their cars taken are linked to Crime Incidents on PULSE such as Burglary, neft, etc. as offenders,



	2017*	2018*
Fatal	2	1
Serious Injury	4	2
Minor Injury	37	47







Victims of Crime

For update	2017 Full Year	2018 YTD
Letter 1 - Incident Reported	4512	669
Letter 2 - Investigation Update	**	75
Letter 3 – Investigation Outcome	**	105
Letter 4 - No Person Amenable	**	210
Total		1059




1st January 2018 to 28th Feb	ruary 2018
Phone Calls	591

*YTD up to 28th February 2018

**The Database for Letters 2, 3 & 4 only started to be recorded on 15th March 2017.

Kildare Community Policing Kildare.Community@garda.ie



www.Facebook.com/Kildare-Garda-Division

All Garda Crime Prevention Advice Available on Garda Website www.garda.ie



Garda Twitter @gardainfo and @gardatraffic

Thank You